



Aquatic products may be specified as Lasco Bathware.



CUSTOMER:	 STANDARD FEATURES Code compliant when fully equipped and installed according to guidelines Pre-leveled base Center drain location Slip resistant, textured bottom [ASTM F-462] CONFIGURATION Fully equipped with seat — ANSI Seat location LH _ RH Includes one 22" x 1¼" diameter grab bar located on the side wall; One 30" x 1¼" diameter grab bar located on the back wall; One 18" x 1¼" diameter vertical grab bar; while we have the side wall; One 18" x 1¼"	
PLUMBING CONTRACTOR APPROVAL // GENERAL CONTRACTOR APPROVAL // BINGINEER APPROVAL // ARCHITECT APPROVAL //	white-cushioned, L-shaped fold-up seat; pressure balancing mixing valve and hand-held shower assembly (on back wall offset seat), per ANSI guidelines CUSTOM OPTIONS (not avail. if ANSI config. is selected) Fixture Wall LH RH Back Wall Grab bars: One 22" (side wall) and one 30" (back wall) Stainless steel (1¼" dia.) LH RH Powder-coated white (1¼" dia.) LH RH L-shaped fold-up seat LH RH Cushioned white Phenolic teak Phenolic white Hand-held shower assembly with 30" slide bar and 60" hose Pressure balancing mixing valve	
 ADA compliant showers with NO interior threshold will have water escape onto the bathroom floor. Aquatic highly recommends you take the following precautions: Install only the minimum number of ADA units without an interior threshold required for each job. If possible install Aquatic's accessible models that have a ½" interior threshold to reduce the amount of water that escapes from the shower. When installing units with NO interior threshold, install a <u>ELOOR DRAIN</u> to control the water that escapes onto the bathroom floor. Depending on your application, you may choose to install Aquatic's vinyl flexible dam or removable threshold, which helps better retain water within the shower. However, these items may not necessarily meet ADA or other code requirements. Always confirm code compliance with your local building authority. 	OPTIONAL ACCESSORIES (available for all models) Soap dish Curtain rod (Not ANSI compliant) Shower curtain Vinyl flexible dam Removable threshold Brass drain Colors: Standard White Upgraded Almond Biscuit Bone Other (contact customer service for custom color options) Additional accessories: For pricing of units and additional options, reference the Aquatic Price Book.	Int. Dim. 60 W x 30 ¼ D x 77 ½ H Ext. Dim. 62 W x 32 ¾ D x 78 ½ H Skirt Ht. ¼ skirt, ½ beveled threshold Packaged Wt. 190 lbs. gross Material AcrylX [™] applied acrylic Warranty AcrylX [™] Finished Products — Lifetime Limited (30 year commercial)

inches

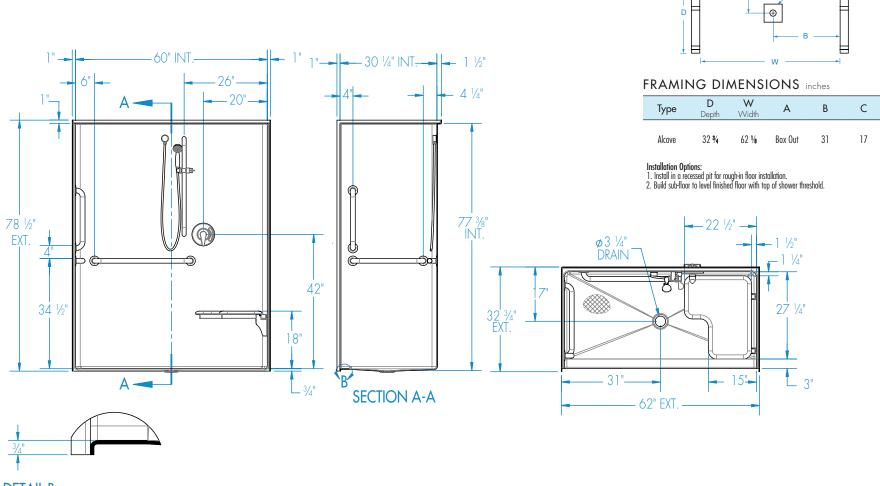
ICC ES PMC

To complete your order, this document must be signed and faxed to the Aquatic Centralized Customer Service Center. Fax (866) 544-5353 • Phone (800) 945-2726





Please indicate changes needed.



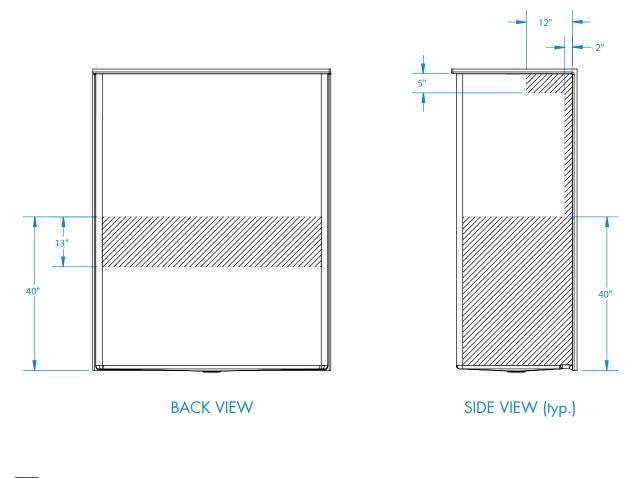
DETAIL B

Shell tolerance: +O, – 3/8" All other tolerances: ±1"





Reinforcement Locations (Standard)



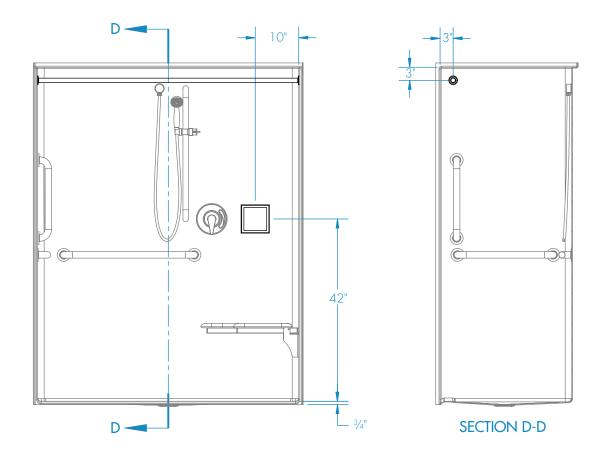


Shell tolerance: +0, - $\frac{3}{8}$ " All other tolerances: ±1"



16030BFSC ANSI Compliant with Seat Please indicate changes needed.

Curtain Rod and Recessed Soap Dish Locations (Standard Valve Configuration)



Shell tolerance: +0, $-\frac{3}{8}$ " All other tolerances: ± 1 "