

Bathtub - MEM

Three-hole single-lever tub mixer for deck-mounted tub installation - polished chrome Article number: 27 412 782-00



- 8-5/8" Projection
- Spout: Rectangular aerator
- · Hand shower set: Standard spray
- Hand shower set with anti-scale technology
- Integrated diverter
- Total height 11-3/4"
- Height to aerator/spout outlet 6-3/4"
- Spout hole diameter 1-1/4"
- Single-lever mixer hole diameter 1-3/8"
- Hole diameter for hand shower set 1-1/4"
- Flange for mixer 2-3/8" x 2-3/8"
- 2-3/8" x 2-3/8" flange for spout
- Hand shower set with flange 2-3/8" x 2-3/8"
- Metal shower hose 88-5/8" with anti-twist device
- Water flow rate limited to max. 5.4 gpm
- Handshower flow rate max. 1.8 gpm
- Fittings group in compliance with DIN 4109: 1
 NOTE: Local building codes may require the use of an anti-scald device. Please refer to remote pressure balance valve (35 910 970 90)
 Internal backflow preventer.



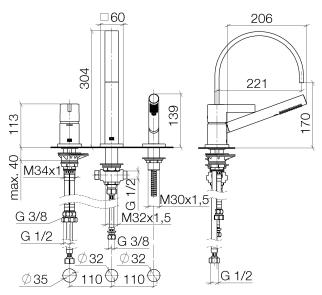
polished chrome



Bathtub - MEM

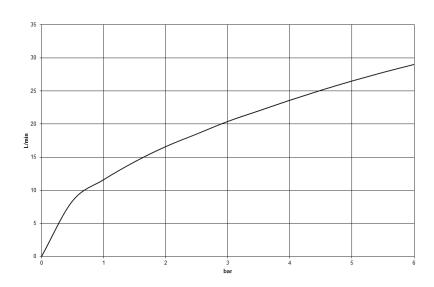
Three-hole single-lever tub mixer for deck-mounted tub installation - polished chrome Article number: 27 412 782-00

Dimensional drawing



All dimensions in mm / inch = mm x 0,0394

Flow rate chart





Bathtub - MEM

Three-hole single-lever tub mixer for deck-mounted tub installation - polished chrome Article number: 27 412 782-00

Other surface finishes



platinum matte 27 412 782-06



platinum 27 412 782-08



Brushed Durabrass 27 412 782-28

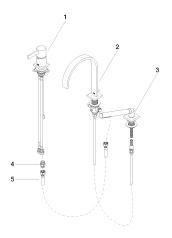


Dark Platinum matte 27 412 782-99

More custom finish options are available via special production (xTra Service). Please see our finish matrix for availability and pricing or contact a Dornbracht representative.

Spare parts list

Itam Number



Number	item Number	Designation	Number of units
1	29 300 670-00	Single-lever tub mixer for deck-mounted tub installation - polished chrome	1
2	13 512 782-00	Tub spout with diverter for deck-mounted installation - polished chrome	1
3	27 702 980-00	Hand shower set for deck-mounted tub installation - polished chrome	1
4	09 24 03 168 10 90	nipple	1
5	12 502 970 90	Flexible supply line 1/2" x 1/2" x 15-3/4" -	1

Designation

Number of units