

# Cosmo Collection

# (J86) 67" x 31" x 27"

APPROX. OPERATING GALLONS: 65 AIR INJECTORS: 33

# GENERAL


- High-gloss, High-impact, UV-resistant acrylic will not dull or fade
- Leveling feet
- Integrated linear waste & overflow (standard chrome)
  White available

## SYSTEM

- Seamless air injectors around tub perimeter
- Highly variable speed blower motor with 600 watt heater: 115 Volt - 10 Amps - 1 HP
- Blower must be remote mounted at installation
- Electronic keypad control with variable speeds and 3 settings Pulse, Wave, or Continuous

# **COLORS AVAILABLE**

White



Sold separately. Not required for tub install

# COSMO ABOVE FLOOR DRAIN KIT

- Freestanding tub rough-in
- Install before tile
- Designed to be installed in a 8" to 10" joist space
- Can be installed with waterproof membrane







# **TECHNICAL SPECIFICATIONS**

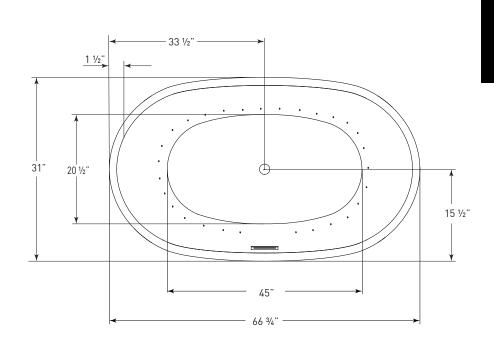
#### **ELECTRICAL SPECIFICATIONS**

Required Electrical Service110/115 VoltsStandard Air20 amp GFIEach blower must be protected by adedicated GFI breaker (refer to local codes).Cannot be more than 15 ft from the tub.

#### **CODES/STANDARDS APPLICABLE**

Specific model meets or exceeds the requirements for the following standards: ANSI, ASME

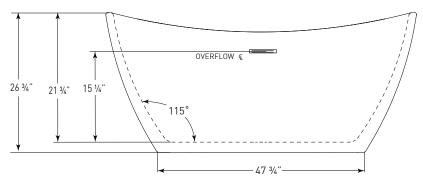


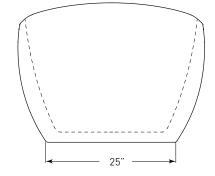


HALLEY J86

67" x 31" x 27" OVAL AIR

BLOWER MUST BE REMOTE MOUNTED







## JETTACORP.COM

**INSTALLATION: Measure tub before installing.** Dimensional variance on drawings my be +/- 1/2 inch and are subject to change without notice

© 2019 Jetta Corporation. All rights reserved. Specifications are subject to change without notice. **REV 04/2021**