

PURIST_®

Features

- Brass construction
- Touchless™ wall-mounted faucet trim
- 0.5 gal/min (1.9 l/min) flow rate
- Insight adaptive infrared technology

FAUCET TRIM **K-T11839** ALSO K-T11841

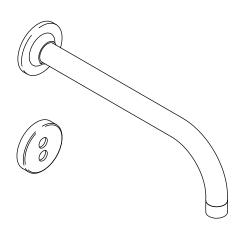
ADA CSA B651

OBC

Codes/Standards Applicable

Specified model meets or exceeds the following:

- ADA
- ICC/ANSI A117.1
- CSA B651
- OBC
- ASME A112.18.1/CSA B125.1
- Energy Policy Act of 1992



Colors/Finishes

- CP: Polished Chrome
- VS: Stainless Steel

Accessories

NA: None applicable

Specified Model

Model	Description	Colors/Finis	shes
K-T11839	Faucet trim - 9" (229 mm) 90° spout	□ CP	□ VS
K-T11841	Faucet trim - 6" (152 mm) 90° spout	□ CP	□ VS

Required Accessories

K-11830-NA | Wall-mount valve □ NA

Optional Accessories				
1160593	Small Spray 0.38 gal/min (1.44 l/min) - Insert only	□ NA		
K-13601	Thermostatic mixing valve	□ NA		
	Additional flow options are available (refer to the Price Book)	□ NA		

Product Specification

The Touchless™ wall-mounted faucet trim shall be made of brass construction. Faucet trim shall have a 0.5 gal/min (1.9 l/min) flow rate. The valve shall feature insight adaptive infrared technology. Faucet trim shall be Kohler Model K-T11839-____ and K-T11841-____.

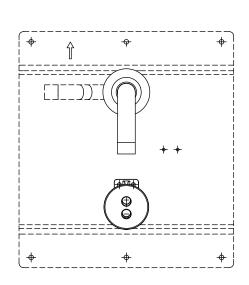
PURIST_®

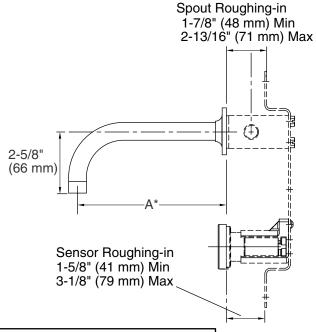
Installation Notes

Install this product according to the installation guide.

ADA, CSA B651, OBC compliant when installed to the specific requirements of these regulations.

The sensor roughing-in allows for installation to a back splash or thicker finished wall than the spout roughing-in.





Model	Description	A*
K-T11839	Faucet Trim 9" (229 mm) 90° Spout	9-1/8" (232 mm) - 8-1/8" (206 mm)
K-T11841	Faucet Trim 6" (152 mm) 90° Spout	6-1/8" (156 mm) - 5-1/8" (130 mm)

^{*}Spout length varies dependant on valve rough-in depth.

Product Diagram

