

Sunward® 6' Bath **K-1165-S1**

Features

- Generous 6-foot oval shape provides an incredibly spacious bathing area.
- Molded lumbar support and armrests offer extra comfort while bathing.
- End drain.
- Under-mountable
- Textured bottom surface

Material

Acrylic

Installation

- Drop-in or under-mount.
- Smooth backside for easy handling and mounting of drain and overflow.

Additional Hydrotherapy Options

- Soaking Bath 1165-S1
- Soaking Bath + Bask heated surface 1165-S1W
- BubbleMassage air bath 1164-S1G
- Whirlpool 1164-S1
- Whirlpool + heater 1164-S1H
- Whirlpool + Bask heated surface 1164-S1W

Recommended Products/Accessories

K-577 Under-Mount Installation Kit K-1491 Bath/Whirlpool Pillow K-1601 Bath/Whirlpool Footstop K-11677 Bath Drain K-24916 Wireless Music Kit



Codes/Standards CSA B45.5/IAPMO Z124

KOHLER® Plastic Baths and Receptors Lifetime Limited Warranty

See website for detailed warranty information.

Available Colors/Finishes

Color tiles intended for reference only.

Color	Code	Description
	0	White
	96	Biscuit
	47	Almond





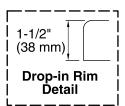
21" (533 mm)

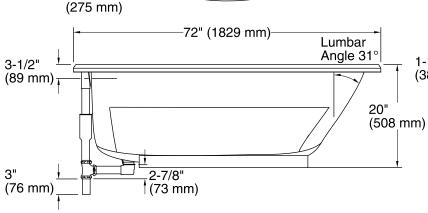
Sunward®

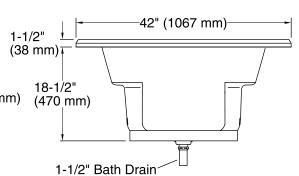
6' Bath **K-1165-S1**

No change in measurements if connected with drain illustrated. (K-11677)

Recommended faucet area







Technical Information

10-13/16'

All product dimensions are nominal.

Installation: Drop-in Drain location: End

Basin area, bottom: 55-1/4" x 23-1/2" (1403 mm x 597 mm)
Basin area, top: 64-1/2" x 32" (1638 mm x 813 mm)

Weight: 75 lbs (34 kg)

Minimum floor load: 35 lbs/ft² (170.9 kg/m²)

Water depth: 15" (381 mm)
Water capacity: 75 gal (283.9 L)

Template: Drop-in, 1042557-7, required, included

Notes

Measure your actual product for rough-in details. Install this product according to the installation instructions.

The hot water supply should be 70% of the capacity of the bath or greater. Installations will vary

No change in measurements if connected with drain illustrated.



