

Mariposa® 5.5' Bath K-1229-R

Features

- 66"L x 35-7/8"W x 20"H
- Extra length and width enhance bathing comfort
- Three-wall alcove installation
- Constructed of acrylic
- Designed for one-person bathing
- Includes integral flange to simplify installation and prevent the possibility of water damage behind the wall
- Textured bottom surface



- Soaking Bath 1229-R
- Soaking Bath + Bask heated surface 1229-RW
- BubbleMassage air bath 1224-GRF
- VibrAcoustic 1224-VBR
- VibrAcoustic + Bask heated surface 1224-VBRW
- Whirlpool 1224-R
- Whirlpool + heater 1224-RH
- Whirlpool + Bask heated surface 1224-RW

Recommended Products/Accessories

K-1234 Removable Apron

K-1491 Bath/Whirlpool Pillow

K-7161-AF Bath Drain

K-24916 Wireless Music Kit

K-1601 Bath/Whirlpool Footstop

K-7213 27" Cable Bath Drain

K-7214 27" Cable Bath Drain

K-7259 Clearflo Bath Drain

K-37380 30" Rough-in Cable Bath Drain

K-37383 30" Rough-in Cable Bath Drain



Codes/Standards

CSA B45.5/IAPMO Z124 ASTM E162 ASTM E662

KOHLER® Plastic Baths and Receptors Lifetime Limited Warranty

See website for detailed warranty information.

Available Colors/Finishes

Color tiles intended for reference only.

Color	Code	Description
	0	White
	96	Biscuit
	47	Almond
	NY	Dune
	G9	Sandbar



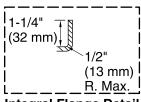


Mariposa®

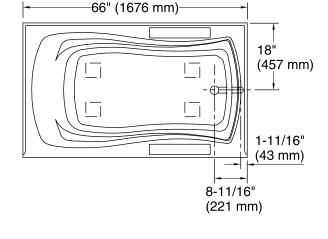
5.5' Bath **K-1229-R**

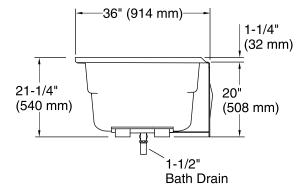
No change in measurements if connected with drain illustrated. (K-7161-AF)

Recommended Faucet Location



Integral Flange Detail





Technical Information

All product dimensions are nominal.

Installation: Three-wall alcove

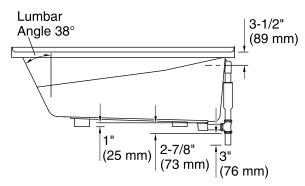
Drain location: Right

Basin area, bottom: 48" x 24" (1219 mm x 610 mm) Basin area, top: 59" x 30" (1499 mm x 762 mm)

Weight: 65 lbs (29.5 kg)

Minimum floor load: 39 lbs/ft² (190.4 kg/m²)

Water depth: 14" (356 mm)
Water capacity: 67 gal (253.6 L)
Minimum flat for door: 1-15/16" (49 mm)



Notes

Measure your actual product for rough-in details. Install this product according to the installation instructions.

The hot water supply should be 70% of the capacity of the bath or greater. Installations will vary.

If installing a rim-mount faucet, make sure there is no interference above or below the deck before drilling any holes.

