

Clearflo round brass tile-in shower drain K-22671

Features

- Full-assembly drain includes grid, brass throat and cast iron drain body
- Removable round-shaped grid plate
- Reversible collar accommodates a range of tile thicknesses
- 3" cast iron drain body inlet to fit 2" and 3" metal connection
- Brass construction drain throat

Material

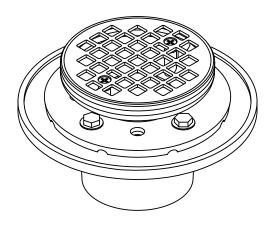
KOHLER finishes resist corrosion and tarnishing

Installation

• Through-the-floor tile-in installation

Recommended Products/Accessories

K-23726 Drain treatment K-23723 Faucet cleaner



Codes/Standards ASME A112.18.2/CSA B125.2

KOHLER[®] One-Year Limited Warranty

See website for detailed warranty information.

Available Colors/Finishes

Color tiles intended for reference only.

Color Code Description



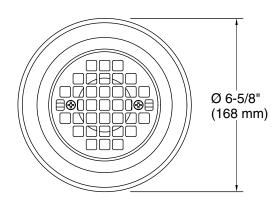
CP Polished Chrome

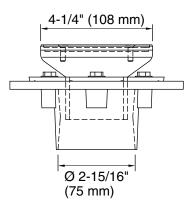
BN Vibrant® Brushed Nickel

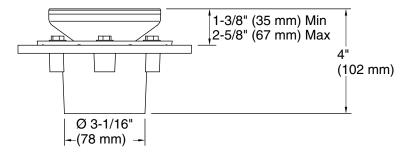


KOHLER, Faucets

round brass tile-in shower drain K-22671







Technical Information

All product dimensions are nominal. Drain included: Yes

Notes

Install this product according to the installation instructions.

