

Cimarron®

Drop-in Bathroom Sink **K-2351-1**

Features

- Single faucet hole.
- Overflow drain.
- Coordinates with other products in the Cimarron collection.

Material

Vitreous china.

Installation

Drop-in

Recommended Products/Accessories

K-8998 P-Trap



ADA CSA B651 OBC

Codes/Standards

ASME A112.19.2/CSA B45.1 ADA ICC/ANSI A117.1 CSA B651 OBC

KOHLER® One-Year Limited Warranty

See website for detailed warranty information.

Available Colors/Finishes

Color tiles intended for reference only.

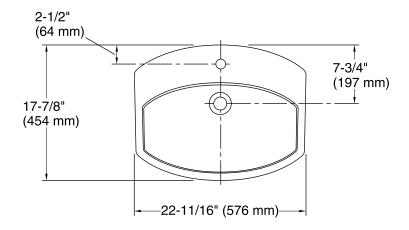
Color	Code	Description
	0	White
	96	Biscuit
	47	Almond
	NY	Dune
	95	Ice™ Grey
	G9	Sandbar
	7	Black Black™

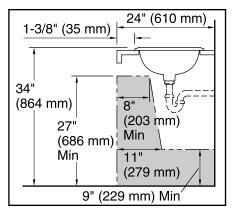




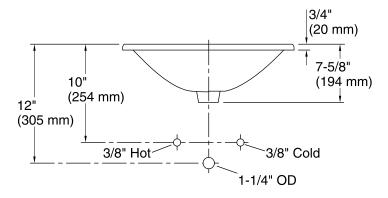
Cimarron®

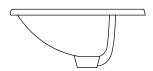
Drop-in Bathroom Sink K-2351-1





Recommended ADA Installation





Technical Information

All product dimensions are nominal.

Bowl configuration: Single Installation: Drop-in

Bowl area (Only): Length: 20-3/8" (518 mm)

Width: 11-1/2" (292 mm)

Water depth: 3-5/8" (92 mm)

Number of deck holes: 1

Faucet hole(s): 1-3/8" (35 mm) Drain hole: 1-3/4" (44 mm)

1017302-7, required, included Template:

Notes

Install this product according to the installation instructions.

NOTICE: Countertop manufacturer or cutter must use the cut-out template provided with the product, or a current one provided by Kohler Co. (call 1-800-4KOHLER). Kohler Co. is not responsible for cutout errors when the incorrect cut-out template is used.

ADA, OBC, CSA B651 compliant when installed to the specific requirements of these regulations.

