KOHLER_®

Features

- Bask heated surface creates spa-like relaxation with soothing warmth on your back, shoulders, and neck.
- Three heat settings allow you to customize the surface temperature.
- Freestanding design creates a striking focal point in your bathing area.
- 16-inch depth offers a deep soaking experience.
- Integral lumbar support.
- Textured bottom surface.
- Wide ledge on one side is ideal for deck-mount faucet and/or handshower.
- Center drain.
- Fluted shroud.
- 16" soaking depth.
- Center drain.
- Bask[®] heated surface creates spa-like relaxation with soothing warmth on your back, shoulders, and neck.

Material

- Acrylic
- Acrylic

Installation

- Freestanding
- PureFlo[™] drains are not recommended for a deck-mount faucet installation.
- Freestanding
- PureFlo[™] drains are not recommended for a deck-mount faucet installation

Recommended Products/Accessories

K-37380 30" Rough-in Cable Bath Drain K-24916 Wireless Music Kit K-T37391 Bath Cable Drain Trim K-T37392 Bath Cable Drain Trim K-T37393 Bath Cable Drain Trim K-T37394 Bath Cable Drain Trim K-T37395 Bath Cable Drain Trim K-T37396 Bath Cable Drain Trim K-T37397 Cable Bath Drain Trim K-7265 Clearflo Bath Drain K-37383 30" Rough-in Cable Bath Drain K-37386 rough-in cable drain, PVC, 30" cable

Sunstruck® Freestanding Bath K-24002-W1



Codes/Standards

CSA B45.5/IAPMO Z124 ASTM E162 ASTM E662 UL 1795 CSA C22.2 No. 218.2

KOHLER[®] One-Year Limited Warranty

See website for detailed warranty information.

Available Colors/Finishes

Color tiles intended for reference only.

Color	Code	Description
-------	------	-------------

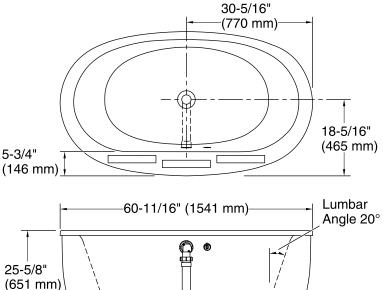
- 0 White
- 96 Biscuit

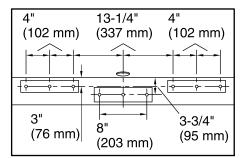




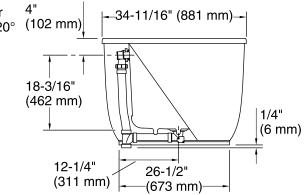
Sunstruck® Freestanding Bath K-24002-W1

No change in measurements if connected with drain illustrated. (K-37386) Recommended Faucet Location





Recommended Faucet Hole Location



Required Electrical Service

One circuit required, protected with Class A Ground-Fault Circuit-Interrupter (GFCI). Outside North America, this device may be known as a Residual Current Device (RCD).

46" (1168 mm)

Heated Surface: 120 V, 15 A, 60 Hz

Technical Information

3-1/8"

(79 mm)

All product dimensions are nominal.

•	
Installation:	Freestanding
Drain location:	Center
Basin area, bottom:	39-5/8" x 23-5/8" (1006 mm x 599 mm)
Basin area, top:	49-9/16" x 25-1/2" (1259 mm x 648 mm)
Weight:	170 lbs (77.1 kg)
Minimum floor load:	49.8 lbs/ft² (243.1 kg/m²)
Water depth:	16" (406 mm)
Water capacity:	60 gal (227.1 L)
Template:	Footprint, 1364288, not required, not included
Electrical component rating:	Heated Surface: 120 V, 0.5 A, 50/60 Hz, 65 W

Notes

Measure your actual product for rough-in details. Install this product according to the installation instructions.

The hot water supply should be 70% of the capacity of the bath or greater. Installations will vary.

Provide one grounded electrical outlet within 24" (610 mm) of each component.

If installing a rim-mount faucet, make sure there is no interference above or below the deck before drilling any holes.

