

Features

- Wall hung 36" vanity : 24-3/8"(620mm)H x 18"(458mm)D x 35-5/8" (905mm)W
- Furniture grade plywood layered with solid wood veneer and protected with several coats of polyurethane (No particle board or MDF used).
- Matching finish inside out
- Two fully adjustable drawers with full-extension soft-close European hardware.
- Bottom drawer includes adjustable tempered glass dividers and retainers

Colors/Finishes

- Ash Grey (AG)
- Glossy White (GW)
- Walnut (WA)

Specification & Installation Guide

Top/Basin options

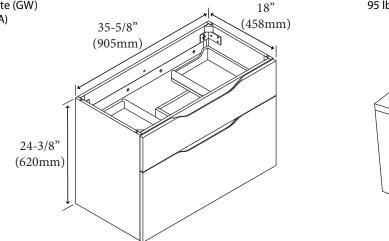
- White, Soft Grey or White Carrara Quartzstone[™] top & white under mount ceramic basin
- Glossy White X-Stone top/basin
- Ceramic basin
- Tempered glass top/basin
- Glossy or Matte White X-Stone flat countertop

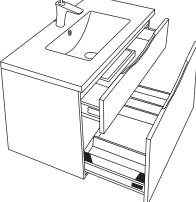
Package Dimensions

38" x 21" x 28"

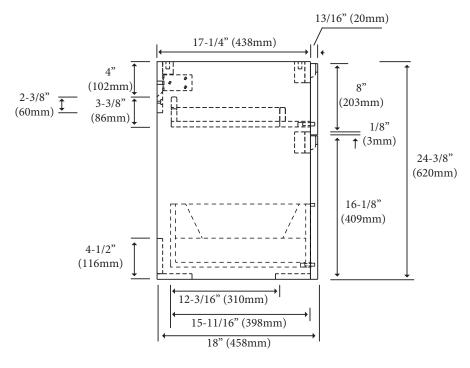
Weight

95 lbs. / 43.18 kgs





SIDE VIEW



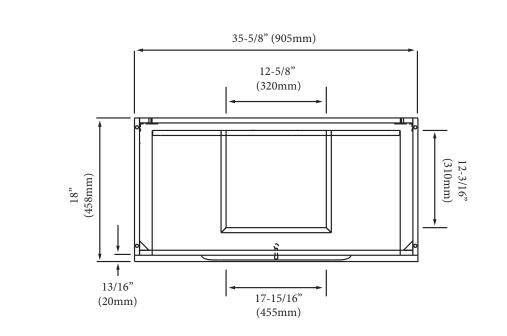
01 | Page

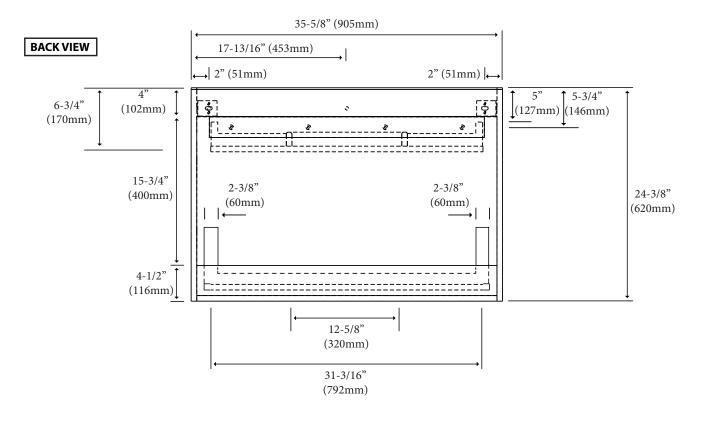
For clarification, please contact Madeli Customer Care at (800)-819-6988 or (305)-718-8817 Ext. 1 All dimensions are approximate and subject to standard tolerance. Specifications subject to change without prior notice.



TOP VIEW

Specification & Installation Guide



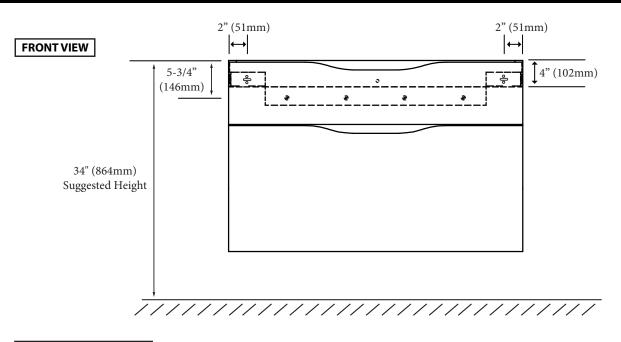


02 | Page

For clarification, please contact Madeli Customer Care at (800)-819-6988 or (305)-718-8817 Ext. 1 All dimensions are approximate and subject to standard tolerance. Specifications subject to change without prior notice.

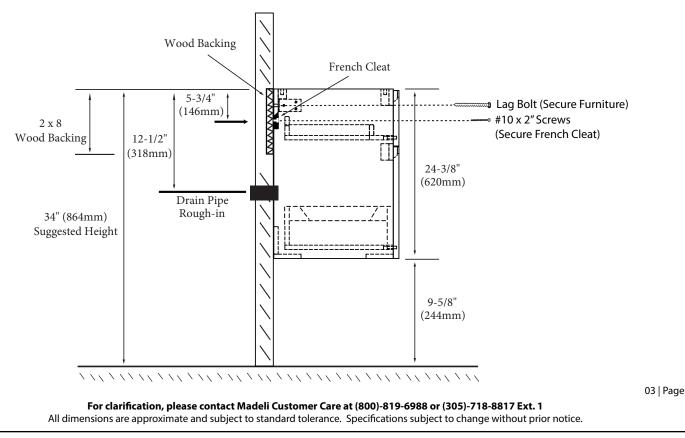


Specification & Installation Guide



TYPICAL INSTALLATION

The typical dimensions shown will result in vanity cabinet height of 34" (864mm). Depending on the countertop selected, the total height will vary from 35-1/4" (895mm) to 36-1/2" (927mm). For above-counter vessels with typical heights between 4" and 6", it is suggested to lower the cabinet to 31" (785mm). If alternate heights are desired, adjust the rough-in and backing material heights using the dimensions provided.





Specification & Installation Guide

INSTALLATION INSTRUCTIONS

ltem	French Cleat	#10 x 2″ Screws	Anchors	Screw	Silicone (not included)
Qty.	1	4	3	3	1
	0 0 0	(+)			SILICONE

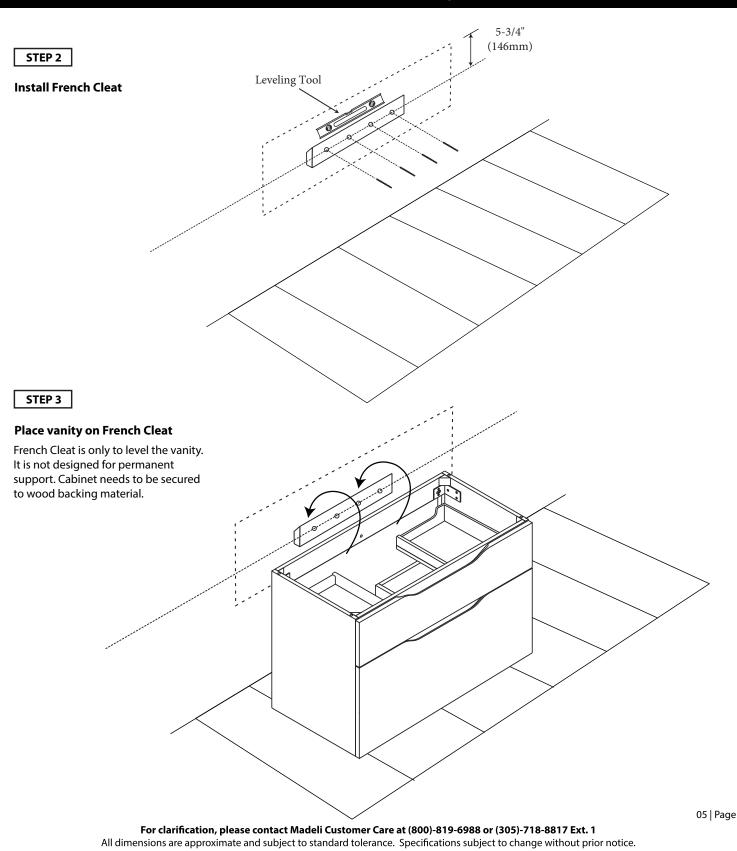
STEP 1 Wall Preparation

04 | Page

For clarification, please contact Madeli Customer Care at (800)-819-6988 or (305)-718-8817 Ext. 1 All dimensions are approximate and subject to standard tolerance. Specifications subject to change without prior notice.



Specification & Installation Guide



Rev. 070116



Model Number B100-36-022-XX

Bolano - 36"

Specification & Installation Guide

