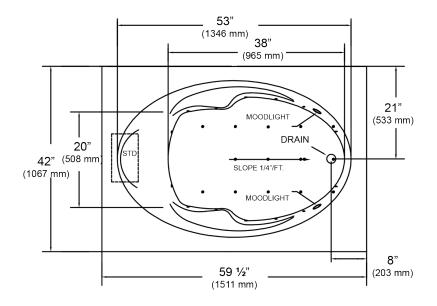
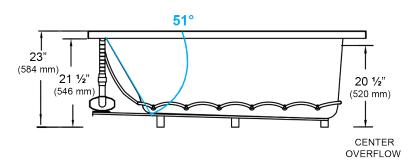
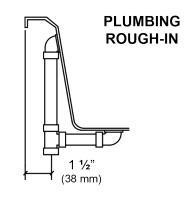
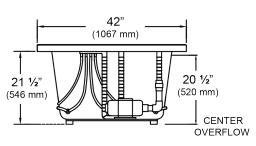
## MANSFIELD®

## Elba R<sup>™</sup> 59 ½" x 42" x 23" Swirl-way<sup>®</sup> Air Massage Bath









## NOTES:

- 1. Blower location is shown for clarity.
- 2. Required blower motor access is 20" W x 15" H.
- 3. Measurements may vary 1/4" (+/-).
- 4. If a factory installed nailing flange is added to a unit, add 1/4" to each side flanged.
- 5. Optional removable apron is not available on this unit.
- 6. These dimensions are nominal and subject to change without notice.

SPECIFICATIONS			
Specification	Description	Specification	Description
Material	Acrylic, fiberglass reinforced	Number of Jets	31
Construction	Self-contained, pre-plumbed air bath system mounted on a pre-leveled base	Water Capacity	50 gal. (min) 70 gal. (max)
Blower Motor	1.0 HP Variable Speed - 120 V, 9.0 AMP	Floor Loading Weight	47 lbs. / sq. ft (229 kg/m <sup>2</sup> )
Electrical Requirements	One 120V, 20 AMP, GFCI Protected Circuit	Shipping Weight	155 lbs.
On/Off Control	Six button electronic control 20 minute time cycle, and auto purge cycle	Warranty	Limited Ten Year







