

EAST LINEAR

Features

Thermostatic Shower System Trim

• Solid brass construction

- 3-994TR

• Temperature-adjust handle for thermostatic valve

Also 2-260, 3-227LC, 3-227LH, 3-227

• ADA compliant traditional cross and lever handle assembly options for control valve • Intended for use with Newport Brass rough valve(s) as specified (Required Accessory)

Codes / Standards Compliance

Meets or exceeds the following at date of manufacture:

- ASME A112.18.1/CSA B125.1
- ICC/ANSI A117.1

• IAPMO/cUPC

• ASSE 1016

• All applicable US Federal and

• IPC ADA







Colors / Finishes

• 10B: Oil Rubbed Bronze 15: Polished Nickel • 15S: Satin Nickel - PVD Polished Chrome

• Other: Refer to the Newport Brass catalog for additional color/finish options.







3-227LH

3-227LC





2-260

3-227

Specified Model

Model	Description	Colors Finishes			
3-994TR	Thermostatic Shower System Trim	☐ 10B ☐ 15 ☐ 15S ☐ 26 ☐ Other			
2-260	Optional Extension for Thermostatic Shower System Valve Trim	☐ 10B ☐ 15 ☐ 15S ☐ 26 ☐ Other			
3-227LH	Shower System Control Valve Trim (Escutcheon/Handle, Hot)	☐ 10B ☐ 15 ☐ 15S ☐ 26 ☐ Other			
3-227LC	Shower System Control Valve Trim (Escutcheon/Handle, Cold)	☐ 10B ☐ 15 ☐ 15S ☐ 26 ☐ Other			
3-227	Shower System Control Valve Trim (Escutcheon/Handle)	☐ 10B ☐ 15 ☐ 15S ☐ 26 ☐ Other			

Required Accessory:

Application	Shower System Valve	Shower System Control Valves				
Description	Thermostatic	Flow Control (CCW Off)		Flow Control (CW Off)		
Inlet/Outlet Size	3/4"	1/2"	3/4"	1/2"	3/4"	3/4" (20pt spline)
Part Number	1-540	1-606c	1-607c	1-606h	1-607h	□ NA
Image		OFF	OFF	OFF	OFF	

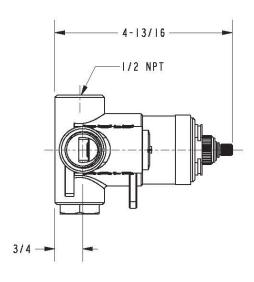
Note: The use of one 1-606H/C or 1-607H/C flow control valve and one 1-617 diverter valve can be configured to meet the requirements of CALGreen Bldg. Code (2010).

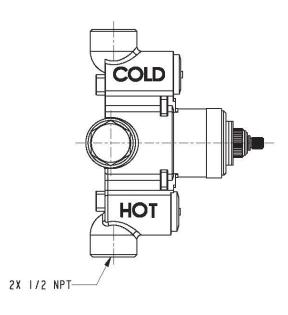
Product Specification Add "Color / Finish" suffix to Model number, below.

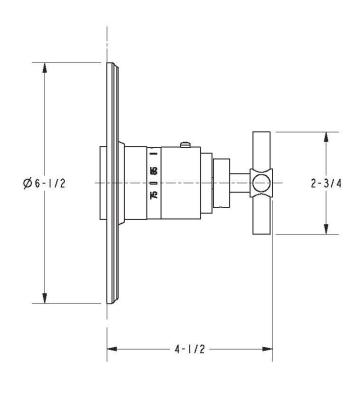
The Thermostatic Shower System Trim shall be made of solid brass construction. Thermostatic Shower System Trim shall include a faceplate and temperature-adjust handle. Shower System Control Valve Trim(s) (Escutcheon/Handle) shall shall be ADA compliant when used with specified Shower System Control Valve(s). Thermostatic Shower System Trim shall be Newport Brass Model 3-994TR/_ and Thermostatic Shower System Valve shall be Newport Brass Model 1-540. Shower System Control Valve Trim(s) (Handle/Escutcheon) shall be 3-227_3-227______, and Shower System Control Valve(s) shall be 1-60_____ (and 1-60_____). _) and Shower System Control Valve(s) shall be 1-60_

3-994TR

PRODUCT DIMENSIONS (Units are in inches)







East Linear Thermostatic Shower System Trim **3-994TR**

