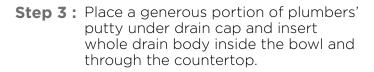
Model: 216624

216632 216637 Self-Rimming Ceramic Vessel Ceramic Sinktop

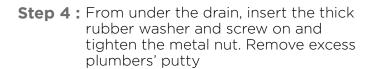
Step 1: Position countertop opening to ensure clearance between the lavatory, faucet and backsplash. Cut 21"w x 17"h (max) opening in countertop. Position and set sink and seal with silicone adhesives or caulking

See Figure 1.



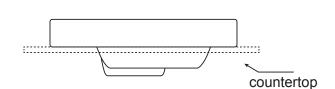
(There may be a small beveled rubber washer packaged with your drain, please discard this and use plumbers' putty instead)

See Figure 2.



See Figure 3.

Step 5 : Attach p-trap to tailpiece.



Overflow hole

Thick rubber washer

Metal Nut

Tailpiece

Figure 3.

Figure 1.

