

MC1630D6 Cabinet - Specification Sheet

Features

- Modular Cabinet build arrays with lighting and cabinets to suit
- Quiet close Safeseal® Gasket
- Mirrored interior with 3 adjustable glass shelves
- Includes magnetic tool holder, razor/phone holder and 3 tier tray
- Includes installation hardware for recess mounting
- Can be recessed, semi-recessed (kit required) or surface mounted (kit required)

Construction

- Satin anodized aluminum body and door frame
- 3 mirror design rear of cabinet and both sides of door
- Blum 170° self-closing hinges
- Safeseal® Gasket with sealed corners on cabinet body
- Adjustable shelving at 2" (5.1 cm) increments
- Clip-on accessories & magnet area provided with cabinet
- USB charging port
- Electric Option Cabinet:

Standard knock out for $\frac{1}{2}$ " (1.3 cm) cable connector Wired internally - Front access serviceability

Sensor controlled LED Lit Shelf

Codes/Standards Applicable

Electric Option Models are ETL certified to:
III 962

CSA Standard C22.2 No. 68

Dimensions

Height: 30" (76.2 cm) Width: 15-1/4" (38.7 cm)

Depth: 6-5/8" (16.8 cm) Surface, 7/8" (2.3 cm) Project from wall when recessed, and 3" (7.6 cm) Project from wall when Semi-Recessed

Options

- Left or Right hand hinged
- Plain or Beveled front mirror
- Flat or Arched top mirror
- Decorative or Digital Wood Glass
- E2 Electric includes USB, 120VAC outlet and Lighted Interior
- E4 Electric includes USB, 120VAC outlet and Lighted Interior, Door Defogger and Nightlight

• Other widths / heights / depths available

Installation Options

Recessed Mount - Rough Opening - 29-1/4" H x 14-1/2" W x 6" D ($74.3 \text{ cm H} \times 36.8 \text{ cm W} \times 15.2 \text{ cm D}$)

Semi-Recessed Mount - Rough Opening - 29-1/4" H x 14-1/2" W x 4" D ($74.3 \text{ cm H} \times 36.8 \text{ cm W} \times 10.2 \text{ cm D}$) Reference Surface Mount Kit when ordering MSMK30D6SRP – Plain Mirror Kit

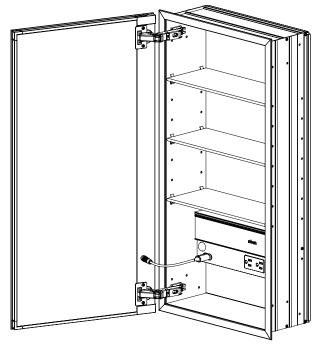
MSMK30D6SR## – Decorative Kit

Surface Mount - Reference Surface Mount Kit when ordering

MSMK30D6P – Plain Mirror Kit MSMK30D6## – Decorative Kit

Gangs to M Series Cabinet - Reference M Ganging Kit when ordering - MGKIT

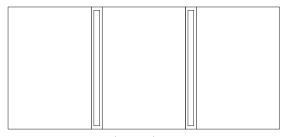
Gangs to M Series Lighting - Reference Ganging kit for the particular light option when ordering



(E4 Option Shown)



Ganging Cabinet-to-Cabinet Arrangement



Ganging Cabinet-to-Lights Arrangement

Model Number Key							
M Series	Cabinet	Width	Height	Depth	Door Style	Hinge Side	Options
Μ	С	16"	30"	D6	FP = Flat, Plain	L = Left	Blank = Non Electric
					FB = Flat, Beveled	R = Right	E2 = Electric and Interior Light
					AP = Arched, Plain AB = Arched, Beveled		E4 = Electric, Interior Light, Defogger and Night Light
					## = Decorative Glass Option		

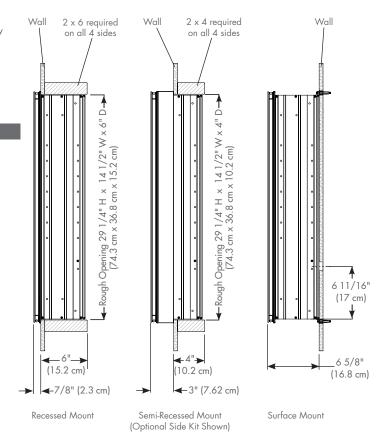
Page 1 of 2 229-1018_rA_081915 USA/Cananda: 1.800.877.2376

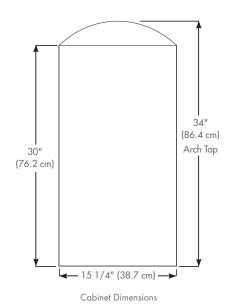
Electrical System

- For electric Option Cabinets E2 or E4
- 120 VAC 60HZ 20A
- Field wire location as shown in drawing
- 1/2" conduit (Ø 7/8" actual) electrical knockout location shown below
- Low voltage LED light shelf
- USB charging port
- Low voltage LED door bottom nightlight with timer (E4)
- Door defogger (E4)

Optional Accessories

- Safety Lock Box SLB
- Glass Bins
- Pull-out Magnifying Mirror POMM
- Swing out Magnifying Mirror SOMM
- Lit Magnifying Mirror with or w/o dock
- Handle Kits
- Push-to-open Kit

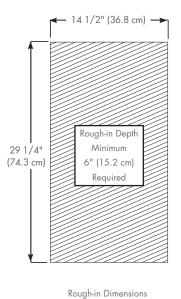


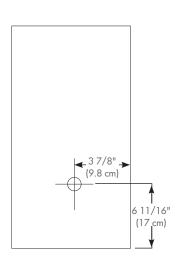


MC1630D6 - Specification Sheet

Page 2 of 2

229-1018_rA





Back of Cabinet - Wire Access Location