# **MC2440D6 Cabinet - Specification Sheet**

#### **Features**

- Modular Cabinet build arrays with lighting and cabinets to suit
- Quiet close Safeseal® Gasket
- Mirrored interior with 4 adjustable glass shelves
- Includes magnetic tool holder, razor/phone holder and 3 tier tray
- Includes installation hardware for recess mounting
- Can be recessed, semi-recessed (kit required) or surface mounted (kit required)

### **Construction**

- Satin anodized aluminum body and door frame
- 3 mirror design rear of cabinet and both sides of door
- Blum 170° self-closing hinges
- Safeseal® Gasket with sealed corners on cabinet body
- Adjustable shelving at 2" (5.1 cm) increments
- Clip-on accessories & magnet area provided with cabinet
- USB charging port
- Electric Option Cabinet:

Standard knock out for  $\frac{1}{2}$ " (1.3 cm) cable connector Wired internally - Front access serviceability

Sensor controlled LED Lit Shelf

# Codes/Standards Applicable

 Electric Option Models are ETL certified to: UL 962

CSA Standard C22.2 No. 68

#### **Dimensions**

Height: 39-3/8" (100 cm) Width: 23-1/4" (59.1 cm)

Depth: 6-5/8" (16.8 cm) Surface, 7/8" (2.3 cm) Project from wall when recessed, and 3" (7.6 cm) Project from wall when Semi-Recessed

## **Options**

- Left or Right hand hinged
- Plain or Beveled front mirror
- Flat or Arched top mirror
- Decorative or Digital Wood Glass
- E2 Electric includes USB, 120VAC outlet and Lighted Interior
- E4 Electric includes USB, 120VAC outlet and Lighted Interior, Door Defogger and Nightlight
- Other widths / heights / depths available

# Installation Options

**Recessed Mount** - Rough Opening - 38-5/8" H x 22-1/2" W x 6" D (98.3 cm H x 57.2 cm W x 15.2 cm D)

**Semi-Recessed Mount** - Rough Opening - 38.5/8" H x 22-1/2" W x 4" D (98.3 cm H x 57.2 cm W x 10.2 cm D) Reference Surface Mount Kit when ordering MSMK40D6SRP – Plain Mirror Kit

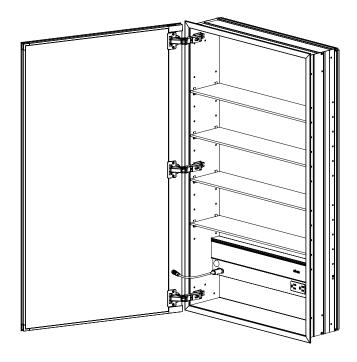
MSMK40D6SR## – Decorative Kit

Surface Mount - Reference Surface Mount Kit when ordering

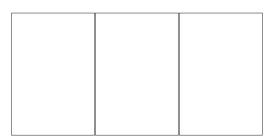
MSMK40D6B – Beveled Mirror Kit MSMK40D6P – Plain Mirror Kit MSMK40D6## – Decorative Kit

Gangs to M Series Cabinet - Reference M Ganging Kit when ordering - MGKIT

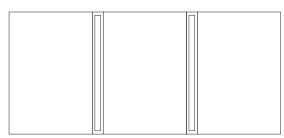
**Gangs to M Series Lighting** - Reference Ganging kit for the particular light option when ordering



(E4 Option Shown)



Ganging Cabinet-to-Cabinet Arrangement

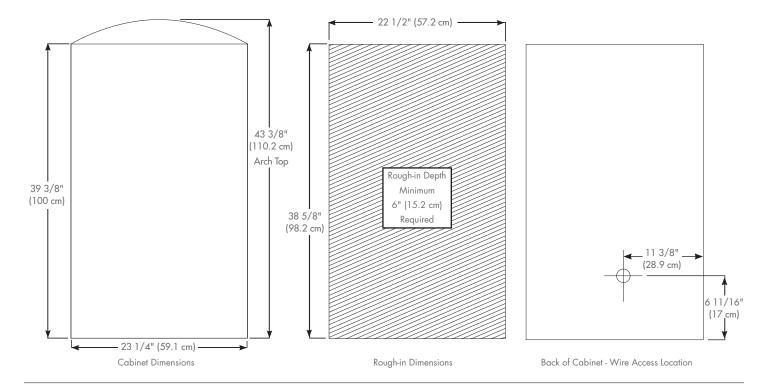


Ganging Cabinet-to-Lights Arrangement

M Series	Cabinet	Width	Height	Depth	Door Style	Hinge Side	Options
M	С	24"	40"	D6	FP = Flat, Plain	L = Left	Blank = Non Electric
					FB = Flat, Beveled AP = Arched, Plain AB = Arched, Beveled ## = Decorative Glass Option	R = Right	E2 = Electric and Interior Light E4 = Electric, Interior Light, Defogger and Night Light TV = TViD

Page 1 of 2 229-1012\_rA\_081915 USA/Cananda: 1.800.877.2376

#### **Electrical System** Wall Wall 2 x 4 required Wall 2 x 6 required on all 4 sides on all 4 sides For electric Option Cabinets E2 or E4 • 120 VAC 60HZ 20A Field wire location as shown in drawing 1/2" conduit (Ø 7/8" actual) electrical knockout location shown below • Low voltage LED light shelf • USB charging port Low voltage LED door bottom nightlight with timer (E4) Door defogger (E4) Rough Opening 38 5/8" H × 22 1/2" W × 4" D (98.2 cm × 57.2 cm × 10.2 cm) $_3$ 38 5/8" H × 22 1/2" W × 6" cm × 57.2 cm × 15.2 cm) **Optional Accessories** Safety Lock Box - SLB • Glass Bins • Pull-out Magnifying Mirror – POMM Swing out Magnifying Mirror - SOMM Lit Magnifying Mirror with or w/o dock Rough Opening 38 • Handle Kits • Push-to-open Kit 6 11/16" (17 cm)**4**"→ 6 5/8" (15.2 cm) (10.2 cm) (16.8 cm) **←**7/8" (2.3 cm) **←**3" (7.62 cm) Recessed Mount Semi-Recessed Mount Surface Mount



(Optional Side Kit Shown)