

PC2430D4 Profiles Cabinet - Specification Sheet

Features

- Color and style matched to Profiles styling suite.
- Quiet close Safeseal® Gasket
- Mirrored interior with 3 adjustable glass shelves
- Includes magnetic storage area
- Includes installation hardware for recess mounting
- Can be recessed or surface mounted (surface mounting kit required)
- Electric Option Cabinet:
 - Standard knock out for 1/2" (13 mm) cable connector
 - Wired internally Front access serviceability
 - USB charging port

Construction

- Satin anodized aluminum body
- 3 mirror design rear of cabinet and both sides of door
- Blum 170° self-closing hinges
- Safeseal® Gasket with sealed corners on cabinet body
- Adjustable shelving at 2" (51 mm) increments

Codes/Standards Applicable

- Electric Option Models are ETL certified to:
 - UL 962
 - CSA Standard C22.2 No. 68

Dimensions

Height: 30" (762 mm) Width: 23-1/4" (591 mm)

Depth: 4-11/16" (119 mm) When surface mounted

15/16" (24 mm) When recessed

Options

- Left or Right hand hinged
- Electric includes two USB (3 amp max combined) and 120VAC outlet in Interior
- Other widths / heights / depths available

Installation Options

Recessed Mount - Rough Opening - 29-1/4" H x 22-1/2" W x 4" D (743 mm H x 572 mm W x 102 mm D)

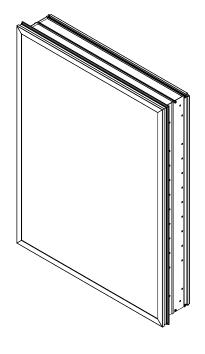
Surface Mount - Reference Surface Mount Kit when ordering MSMK30D4P - Plain Mirror Kit

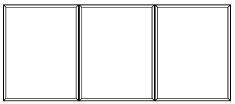
MSMK30D4## - Decorative Kit

Gangs to Profiles Mirror - Reference Profiles Mirror Ganging Kit when ordering - PMGKIT

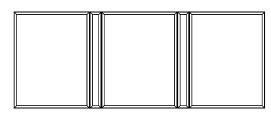
Gangs to M Series Cabinet - Reference M Ganging Kit when ordering - MGKIT

Gangs to M Series Lighting - Reference Ganging kit for the particular light option when ordering





Example: Ganging Cabinet-to-Cabinet Arrangement



Example: Ganging Cabinet-to-Lights Arrangement

Model Number Key								
Profiles	Cabinet	Width	Height	Depth	Frame Width	Hinge Location	Options	Metal Frame Finish
Р	С	24	30	D4	T = 3/4"	L = Left	N = Non-Electric	76 = Chrome
						R = Right	E = Electric	77 = Polished Nickel
						N = Non-Handed		82 = Matte Gold
								83 = Matte Black

Page 1 of 2 USA/Canada: 1.800.877.2376 229-1314_rA_050118 USA/Canada: 1.800.877.2376

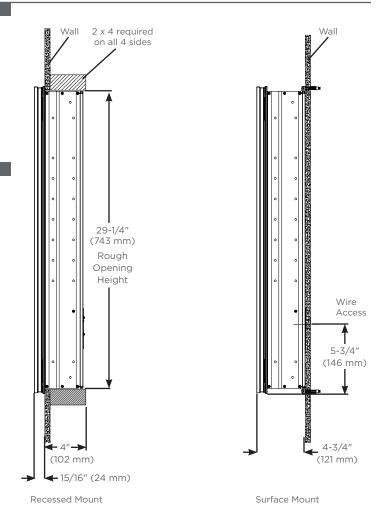
Electrical System

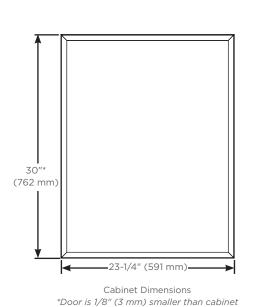
Electrical system requirement for electric option cabinets

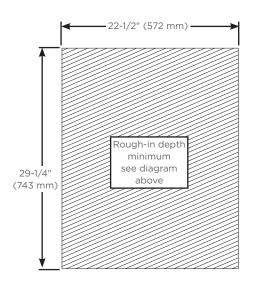
- Source: 120 VAC 60HZ 20 GFI circuit
- Load: 120 VAC 15A max
- Field wire location as shown in drawing
- 1/2" conduit (Ø 7/8" actual) electrical knockout location shown below
- USB charging port

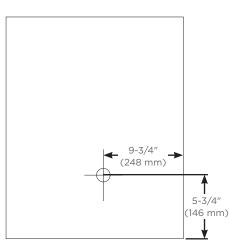
Optional Accessories

- · Assorted glass bins:
 - Small (GLASSBIN3.25)
 - Medium (GLASSBIN5.25)
 - Large (GLASSBIN8.5)
- Pull-out Magnifying Mirror POMM
- Push-to-open Kit MPUSHKIT
- Safety Lock Box SLB
- Swing out Magnifying Mirror SOMM
- Razor/phone holder MA-TRAY2.5
- 3 tier tray, 3 Inch MA-TRAY3
- 3 tier tray, 5 Inch MA-TRAY5









Rough-in Dimensions Recessed mount only

Back of Cabinet - Wire Access Location

